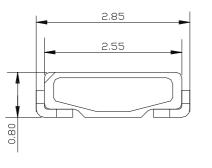
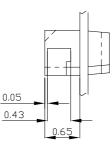
Property of Lite-On Only

Features

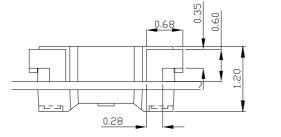
- * Package in 8mm tape on 7" diameter reels.
- * Compatible with automatic placement equipment.
- * Compatible with infrared and vapor phase reflow solder process.
- * EIA STD package.
- * I.C. compatible.
- * Meet green product and Pb-free(According to RoHS)

Package Dimensions





LED



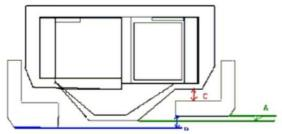
Part No.	Lens Color	Source Color
LTW-108GCG	Yellow	InGaN White

Notes:

1. All dimensions are in millimeters (inches).

2. Tolerance is ± 0.1 mm (.004") unless otherwise noted.

Definition of Distance Between of PAD and Reflector




A: The distance between pad's bottom and reflector.

- B: The tolerance between right and left pad.
- C: The distance between pad and reflector.

Symbol	Dimension (mm)				
А	0	min	0.05	max	
В	0	min	0.03	max	
С	0	min	0.05	max	

Part No. : LTW-108GCG	Page :	1	of	11	
-----------------------	--------	---	----	----	--

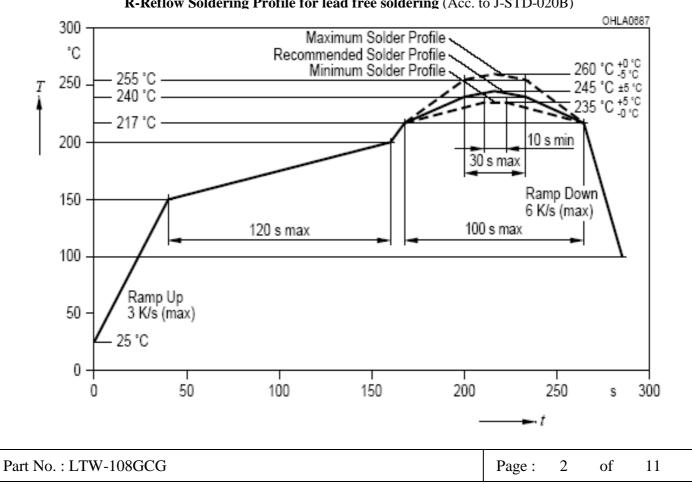


Property of Lite-On Only

Absolute Maximum Ratings at Ta=25°C

		1	
Parameter	LTW-108GCG	Unit	
Power Dissipation	120	mW	
Peak Forward Current (1/10 Duty Cycle, 0.1ms Pulse Width)	100	mA	
DC Forward Current	30	mA	
Reverse Voltage	5		
Operating Temperature Range	-30° C to $+85^{\circ}$ C		
Storage Temperature Range	-40° C to $+ 100^{\circ}$ C		
Reflow Soldering Condition	260°C For 10 Seconds		

Suggest IR Reflow Condition :



R-Reflow Soldering Profile for lead free soldering (Acc. to J-STD-020B)

BNS-OD-C131/A4

Property of Lite-On Only

Electrical Optical Characteristics At Ta=25°C							
Parameter	Symbol	Part No. LTW-	Min.	Тур.	Max.	Unit	Test Condition
Luminous Intensity	IV	108GCG	1700	-	2300	mcd	IF = 20mA Note 1, 2, 5
Optical Efficiency	η_{opt}	108GCG		80		lm/W	IF = 20mA Note 1, 2, 5
Viewing Angle	2 0 1/2	108GCG		120		deg	Fig.6
Chromaticity Coordinates	x	108GCG		0.290			IF = 20mA Note 3, 5
Chromaticity Coordinates	у	108000		0.280			Fig.1
Forward Voltage	VF	108GCG	2.9	3.2	3.6	V	IF = 20mA

Note : 1. Luminous intensity is measured with a light sensor and filter combination that approximates the CIE eye-response curve.

- 2. Iv classification code is marked on each packing bag.
- 3. The chromaticity coordinates (x, y) is derived from the 1931 CIE chromaticity diagram.

4. Caution in ESD:

Static Electricity and surge damages the LED. It is recommend to use a wrist band or anti-electrostatic glove when handling the LED. All devices, equipment and machinery must be properly grounded.

5. CAS140B is the test standard for the chromaticity coordinates (x, y) & IV.

6. The chromaticity coordinates (x, y) guarantee should be added ± -0.01 tolerance.

Property of Lite-On Only

Bin Code List

	VF Spec. Table			
VF Bin -	Forward Voltage (V) at IF = 20m.			
	Min.	Max.		
V0	2.9	3.0		
V1	3.0	3.1		
V2	3.1	3.2		
V3	3.2	3.3		
V4	3.3	3.4		
V5	3.4	3.5		
V6	3.5	3.6		

Tolerance on each Forward Voltage bin is +/-0.1 volt

IV Spec. Table				
	Luminous Intensity	(mcd) at IF = 20mA		
IV Bin	Min.	Max.		
S8	1700	1800		
S9	1800	1900		
S10	1900	2000		
S11	2000	2100		
S12	2100	2200		
S13	2200	2300		

Tolerance on each Luminous Intensity bin is +/- 10%.

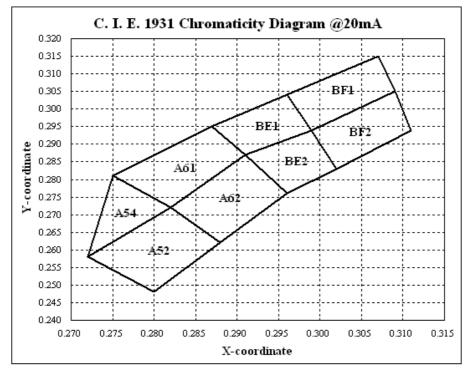
Part No.	: LTW-108GCG
----------	--------------

11

Property of Lite-On Only

Bin Code List

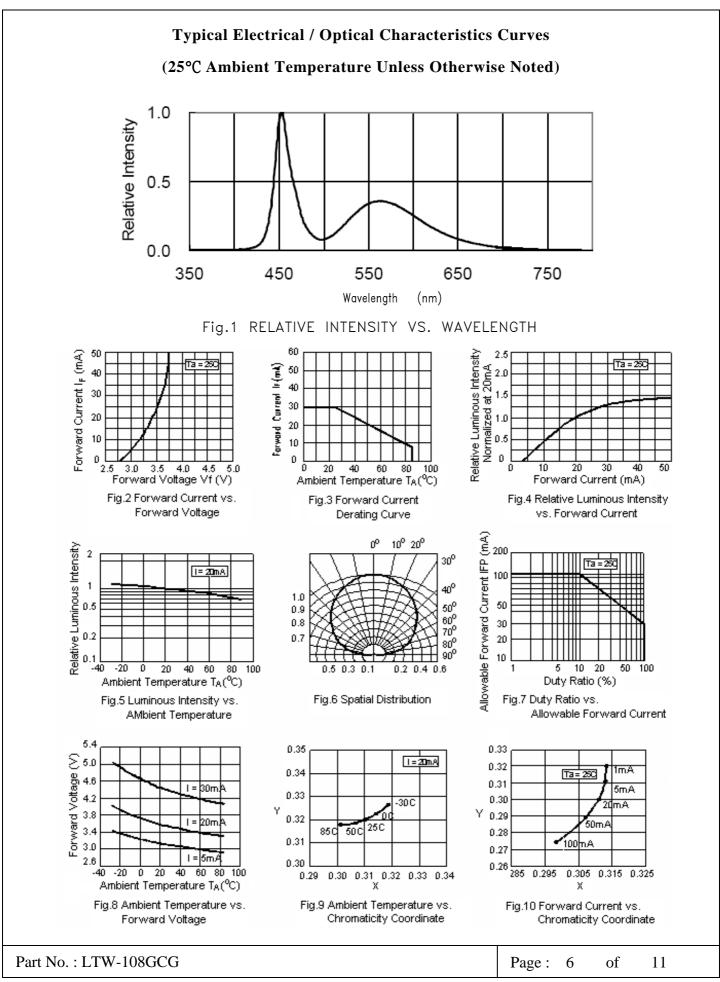
	Color Ranks Table					
Ranks	Banks Color bin limits at IF = 20mA					
Kaliks		CIE 1931Cł	nromaticity	coordinat	es	
A52	Х	0.280	0.272	0.282	0.288	
A52	У	0.248	0.258	0.272	0.262	
A54	X	0.272	0.275	0.282		
A54	У	0.258	0.281	0.272		
A61	Х	0.282	0.275	0.287	0.291	
AUI	У	0.272	0.281	0.295	0.287	
A62	X	0.288	0.282	0.291	0.296	
A02	У	0.262	0.272	0.287	0.276	
BE1	X	0.291	0.287	0.296	0.299	
DEI	у	0.287	0.295	0.304	0.294	
BE2	Х	0.296	0.291	0.299	0.302	
DE2	У	0.276	0.287	0.294	0.283	
BF1	X	0.299	0.296	0.307	0.309	
DF 1	У	0.294	0.304	0.315	0.305	
BF2	Х	0.302	0.299	0.309	0.311	
DF 2	У	0.283	0.294	0.305	0.294	



* Color Coordinates Measurement allowance is ±0.01

Part No. : LTW-108GCG	Page :	5	of	11	
-----------------------	--------	---	----	----	--

Property of Lite-On Only



BNS-OD-C131/A4

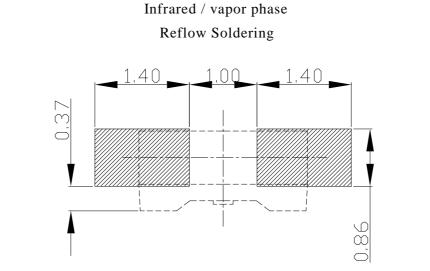
Property of Lite-On Only

User Guide

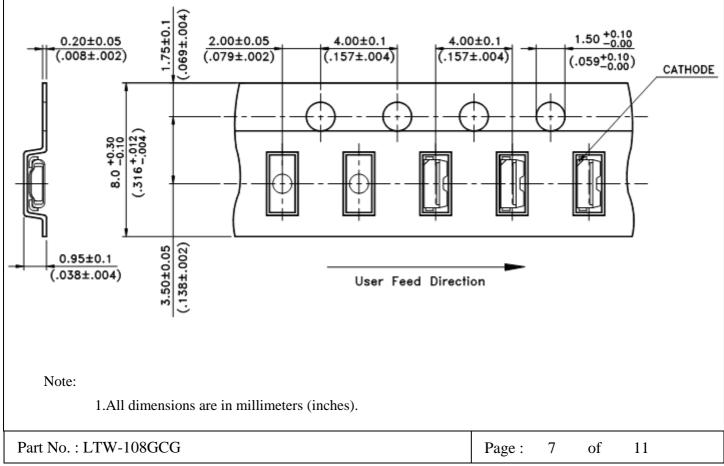
Cleaning

Do not use unspecified chemical liquid to clean LED they could harm the package. If cleaning is necessary, immerse the LED in ethyl alcohol or isopropyl alcohol at normal temperature for less one minute.

Recommend Printed Circuit Board Attachment Pad

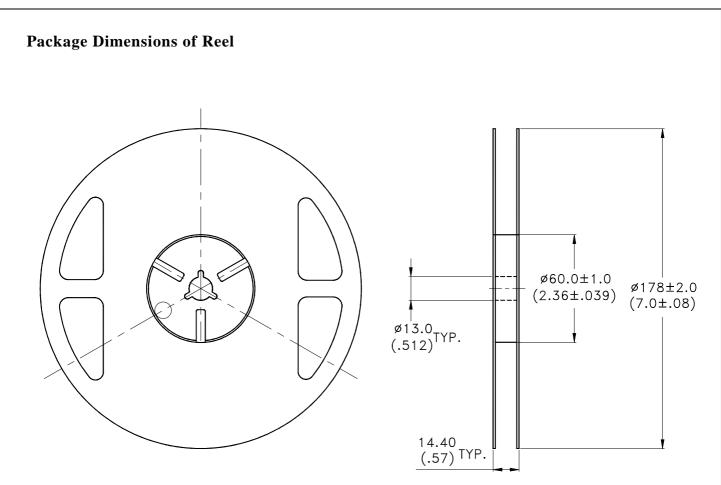


Package Dimensions of Tape





Property of Lite-On Only



Notes:

- 1. Empty component pockets sealed with top cover tape.
- 2. 7 inch reel-2000 pieces per reel.
- 3. Minimum packing quantity is 500 pieces for remainders.
- 4. The maximum number of consecutive missing lamps is two.
- 5. In accordance with EIA-481-1-B specifications.

Property of Lite-On Only

CAUTIONS

1. Application

The LEDs described here are intended to be used for ordinary electronic equipment (such as office equipment, communication equipment and household applications).Consult Liteon's Sales in advance for information on applications in which exceptional reliability is required, particularly when the failure or malfunction of the LEDs may directly jeopardize life or health (such as in aviation, transportation, traffic control equipment, medical and life support systems and safety devices).

2. Storage

This product is qualified as Moisture sensitive Level 3 per JEDEC J-STD-020 Precaution when handing this moisture sensitive product is important to ensure the reliability of the product.

The package is sealed:

The LEDs should be stored at 30°C or less and 90%RH or less. And the LEDs are limited to use within one year, while the LEDs is packed in moisture-proof package with the desiccants inside.

The package is opened:

The LEDs should be stored at 30°C or less and 60%RH or less. Moreover, the LEDs are limited to solder process within 168hrs. If the Humidity Indicator shows the pink color in 10% even higher or exceed the storage limiting time since opened, that we recommended to baking LEDs at 60°C at least 48hrs. To seal the remainder LEDs return to package, it's recommended to be with workable desiccants in original package.

3. Cleaning

Use alcohol-based cleaning solvents such as isopropyl alcohol to clean the LED if necessary.

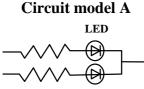
4. Soldering

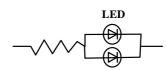
Recommended soldering conditions:

Reflow soldering		Soldering iron		
U		Soldering time	300°C Max. 3 sec. Max. (one time only)	

5. Drive Method

An LED is a current-operated device. In order to ensure intensity uniformity on multiple LEDs connected in parallel in an application, it is recommended that a current limiting resistor be incorporated in the drive circuit, in series with each LED as shown in Circuit A below.





Circuit model B

- (A) Recommended circuit.
- (B) The brightness of each LED might appear different due to the differences in the I-V characteristics of those LEDs.

Page: 9 of 11

Property of Lite-On Only

6. ESD (Electrostatic Discharge)

Static Electricity or power surge will damage the LED. Suggestions to prevent ESD damage:

- Use of a conductive wrist band or anti-electrostatic glove when handling these LEDs.
- All devices, equipment, and machinery must be properly grounded.
- Work tables, storage racks, etc. should be properly grounded.
- Use ion blower to neutralize the static charge which might have built up on surface of the LED's plastic lens as a result of friction between LEDs during storage and handling.

ESD-damaged LEDs will exhibit abnormal characteristics such as high reverse leakage current, low forward voltage, or "no lightup" at low currents.

To verify for ESD damage, check for "lightup" and Vf of the suspect LEDs at low currents.

The Vf of "good " LEDs should be >2.0V@0.1mA for InGaN product.

7.1 Reliability Test

Test Item	Test Condition	Reference Standard Note		Number of Damaged
Solderability (Reflow Soldering)	Tsld=245±5°C, 3sec. (Lead Free Solder)	JEITA ED-4701 300 303	1 time Over 95%	0/50
Thermal Shock	-30°C ~ 85°C 30min. 30min	JEITA ED-4701 300 307	100 cycles	0/50
Temperature Cycle	-40°C ~ 25°C ~ 100°C ~ 25°C 30min. 5min. 30min. 5min.	JEITA ED-4701 100 105	100 cycles	0/50
High Temperature Storage	Ta=100°C	JEITA ED-4701 200 201	1000 hrs.	0/50
Temperature Humidity Storage	Ta=60°C, RH=90%	JEITA ED-4701 100 103	1000 hrs.	0/50
Low Temperature Storage	Ta=-40°C	JEITA ED-4701 200 202	1000 hrs.	0/50
Steady State Operating Life Condition 1	Ta=25°C, IF=20mA		1000 hrs.	0/50
Steady State Operating Life Condition 2	Ta=25°C, IF=30mA		500 hrs.	0/50
Steady State Operating Life of High Temperature	Ta=85°C, IF=5mA		1000 hrs.	0/50
Steady State Operating Life of High Humidity Heat	60°C, RH=90%, IF=15mA		500 hrs.	0/50
Steady State Operating Life of low Temperature	Ta=-30°C, IF=20mA		1000 hrs.	0/50

Part No. : LTW-108GCG

Page: 10 of

11

Property of Lite-On Only

7.2 Criteria for Judging the Damage

 criteria for staging the Dumage								
Te	Second al	Test Conditions	Criteria fo	r Judgment				
Item	Symbol	Test Conditions	Min.	Max.				
Forward Voltage	VF	IF=20mA	-	U.S.L.*) $ imes$ 1.1				
Reverse Current	IR	VR=5V	-	U.S.L.*) $ imes$ 2.0				
Luminous Intensity	IV	IF=20mA	U.S.L.**) $ imes$ 0.7	-				

8. Others

The appearance and specifications of the product may be modified for improvement without prior notice.

9. Suggested Checking List

Training and Certification

- 1. Everyone working in a static-safe area is ESD-certified?
- 2. Training records kept and re-certification dates monitored?

Static-Safe Workstation & Work Areas

- 1. Static-safe workstation or work-areas have ESD signs?
- 2. All surfaces and objects at all static-safe workstation and within 1 ft measure less than 100V?
- 3. All ionizer activated, positioned towards the units?
- 4. Each work surface mats grounding is good?

Personnel Grounding

1. Every person (including visitors) handling ESD sensitive (ESDS) items wear wrist strap, heel strap or conductive shoes with conductive flooring?

- 2. If conductive footwear used, conductive flooring also present where operator stand or walk?
- 3. Garments, hairs or anything closer than 1 ft to ESD items measure less than 100V*?
- 4. Every wrist strap or heel strap/conductive shoes checked daily and result recorded for all DLs?
- 5. All wrist strap or heel strap checkers calibration up to date?
 - Note: *50V for Blue LED.

Device Handling

- 1. Every ESDS items identified by EIA-471 labels on item or packaging?
- 2. All ESDS items completely inside properly closed static-shielding containers when not at static-safe workstation?
- 3. No static charge generators (e.g. plastics) inside shielding containers with ESDS items?
- 4. All flexible conductive and dissipative package materials inspected before reuse or recycle?

Others

- 1. Audit result reported to entity ESD control coordinator?
- 2. Corrective action from previous audits completed?
- 3. Are audit records complete and on file?

Part No. : LTW-108GCG	Page :	11	of	11	
-----------------------	--------	----	----	----	--